



COMFORT. DESIGN. FUNCTIONALITY.

Expand the usability of the Ford Transit Custom with the Crew Cab.

Add three additional seats that integrate seamlessly with the rest of the vehicle. The ergonomic and spacious design ensures a comfortable and safe journey. The cabin features a premium finish that provides exceptional sound insulation while meeting the highest quality and safety standards.

The Ford Transit Custom with Crew Cab is the perfect balance between functionality and style, suitable for daily and professional use.

CREW CAB CONFIGURATIONS*

Check which Crew Cab is suitable for your vehicle

BASE VEHICLE IS EQUIPPED WITH:		TRIMLEVELS		
	ESSENTIAL	COMFORT	LUXURY	
SLIDING DOOR	L1/L2	L1/L2	L1/L2	
Sliding door right	•	•	•	
Sliding door left	•		_	
Sliding door left and right	0	0	0	
WINDOWS				
Factory-fitted windows second seating row	•	•	•	
No factory-fitted windows second seating row, retrofitted	0	0	0	
FRONT CABIN				
Front passenger seat	•	•	•	
Front passenger bench	•	•	•	
ROOF HEIGHT				
H1	•	•	•	
H2		_	_	
UPHOLSTERY FABRIC				
Leader/ Trend	•	•	•	
Limited	•	•	•	
Sport	•	•	•	

* Suitable for all drivetrains

Standard

Available with additional charge

— Not available





The Crew Cab is available in three trim levels and two vehicle lengths. Choose the Luxury-XL trimlevel for the ultimate comfort and maximum cargo space. Passengers enjoy spacious seating and a relaxing journey while staying connected using the integrated USB A/C ports in the armrests. Keep the vehicle easily organized with the storage compartments integrated under the bench and the side panels.

Choose the Crew Cab and add additional seats to your vehicle for the perfect combination of daily transport of cargo and passengers.





Mount child seats easy and safe using the integrated ISOFIX en Top Tether functionalities on the outer seats.

02 SEAT BELT REMINDER SYSTEM

All seats are equipped with a seat belt reminder system. This feature ensures maximum safety by reminding passengers to wear their seat belt while driving.

03 COMPAX PARTITION WALL WITH EXTENDED CARGO SPACE

The premium lightweight and sustainable partition wall is made of RPET-fiber. The black-grey blended fabric adds a luxurious look to the interior. The thermal-isolation and sound-dampening partition wall maximizes the comfort in the cabin. The loading space underneath the bench in the cargo area can transport materials up to 2.37 meters in length.



02





01 LUXURIOUS SIDE PANEL TRIM

The high-quality sidewall trim gives the cabin a professional look. Depending on the Crew Cab variant you choose, the side wall is equipped with a storage compartment and cup holder.

02 LED SPOTLIGHTS

The Comfort and Luxe Crew Cab variants feature three integrated LED spotlights in the rooflining ensuring a brightly lit cabin.

03 CHARGING ON THE GO

Passengers in the Crew Cab can also easily charge their devices using the USB-A and USB-C ports in the fold-down armrest.

SPECIFICATIONS AND OPTIONS

Choose the ideal Crew Cab trim level

	ESSENTIAL	COMOFRT	LUXURY
SEPARATION WALL AND SEATING	L1/L2	L1/L2	L1/L2
Compax® separation wall	•	•	•
Three-Seater bench covered with fabric as front seats	•	•	_
Two folding seat cushions with storage compartments and covered with fabric as front seats (sliding functionality of seats not possible)	_	_	•
Armrests (two) with integrated USB-A/C charger			•
ISOFIX and Top Tether on the outer seats	•	•	•
Three-point safety belt	•	•	•
Headrest (three) adjustable in height	•	•	•
Storage compartment in bench front		•	•
Foldable backrest including cupholders and storage space			•
Speaker system integrated in bottom side of the bench		•	•
Ambient lighting in bench front		•	•
FLOOR			
Basic floor before second seat row with anti-slip	•	•	•
Step-in cover second seating row	•	•	•
Floor before second seat row covered with carpet (Removable)	_	_	•
SIDE-WALL FINISHING			
Bottom of fixed wall and sliding door finished with panel	•		
Basic vehicle equipped with right sliding door: fixed wall finished with ABS-plastic, including storage compartments and cupholder	_	•	•
Basic vehicle equipped with sliding door(s): lower and upper cover finished with ABS-plastic, including inlay and storage compartment	_	•	•
Roll-up sun blinds left and right	_	•	•
HEADLINING			
Tooled rooflining covered with fabric as front cabin	•	•	•
LED spotlights in rooflining with individual on/off switch (three)	_	•	•

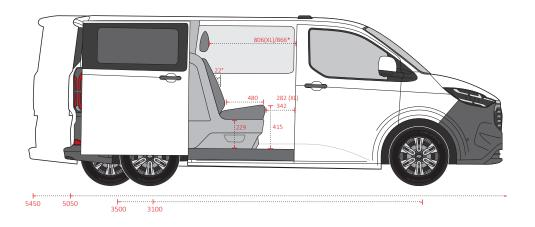
Standard

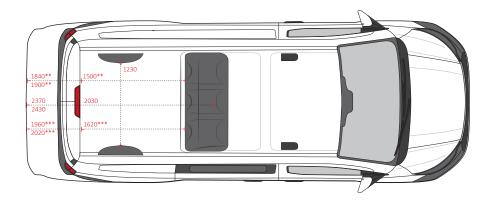
Available with additional charge

Not available



DIMENSIONS





	L1H1	L2H1	L2H1 XL
EXTERIOR	mm	mm	mm
Overall vehicle lenght	5050	5450	5450
Wheelbase	3100	3500	3500
CREW CAB			
Leg space to front cabin	282	342	282
Afstand headrest second seating row to front cabin*	806	866	806
Seating lenght	480	480	480
Seating height	415	415	415
Backrest inclination	22°	22°	22°
LOADING COMPARTMENT			
Length loading compartment**	1500	1840	1940
Length loading compartment***	1620	1960	2020
Floor width loading compartment under the bench	1230	1230	1230
Floor length loading compartment	2030	2370	2430
Height loading compartment under the bench	229	229	229

XL Extra loading space


* Measured from center of driver seat in rear position

** Measured at 1300 mm height

*** Measured at 200 mm height

Total conversion weight: 100 kg

Conversion is available for vehicles from 2800 kg GVW





www.snoeks.com



+31 (0) 252 629 529



(Nieuw-Vennep, The Netherlands)