



FORD TRANSIT CREW CAB



## SPACE. COMFORT. DESIGN

The Ford Transit Crew Cab offers extra seating, optimum comfort and functionality. The three or four extra seats are seamlessly integrated into the vehicle. Thanks to the high-quality, ergonomic design and practical layout, all passengers enjoy a safe and comfortable journey.

The versatile Ford Transit Crew Cab is suitable for everyday use and exudes professionalism in the workplace and on the road.

# **CREW CAB CONFIGURATIONS\***

Check which Crew Cab is suitable for your vehicle

#### **BASE VEHICLE IS EQUIPPED WITH:**

SLIDING DOOR	STANI	STANDARD		COMFORT	
	L2 / L3	L4	L2 / L3	L4	
Sliding door right	•	•	•	•	
Sliding door left	•	•	•	•	
Sliding door left and right	0	0	0	0	
Sliding doors electric	-	-	-	-	
WINDOWS					
Factory-fitted windows second seating row	•	•	•	•	
No factory-fitted windows second seating row, retrofitted	0	0	О	0	
OTHER					
Rear-wheel drive (RWD)	•	•	•	•	
Rear-wheel drive (RWD)	•	•	•	•	
Front-wheel drive (FWD)	•	•	•	•	
All-wheel drive (AWD)	•	•	•	•	
Single tyres	•	•	•	•	
Twin tyres	-	-	-	-	
ROOF HEIGHT					
H2	•	-	•	-	
H3	•	•	•	•	
UPHOLSTERY FABRIC					
Ambiente	•	•	•	•	
Trend en Limited	•	•	•	•	
Ambiante en Trend	•	•	•	•	

- \* Not available for L4
- Available
- O Available for additional charge
- Not available





### **OPTIMAL EASE OF USE**

Choose a Crew Cab version and easily add extra seats to the vehicle. This makes the daily transport of materials and people even easier.

The Crew Cab makes optimum use of the space thanks to the practical layout equipped with the latest technology. Passengers enjoy generous seating comfort with sufficient legroom. The practical storage compartments in the bench and side panels keep the cabin tidy. Thanks to the clever design of the Crew Cab, the loading space is retained to a maximum.





## **01** LUXURY SIDE WALL FINISHING

The high-quality sidewall finishing gives the Crew Cab a professional look. The comfort version is equipped with a sidewall finishing with storage compartment and cup holder.

#### **02** SMART STORAGE IN THE TOP COMPARTMENT

Need extra storage? Above the safety window is a handy top compartment, perfect for safely storing extra items.

#### 03 LOADING UNDER THE PARTIONWALL

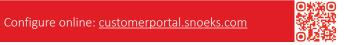
The extra loading space under the bench makes it easy to transport materials up to 2420 millimetres in length.

## **SPECIFICATIONS AND OPTIONS**

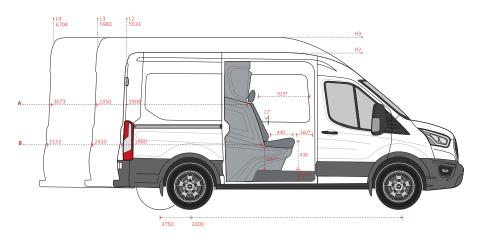
Choose the ideal Crew Cab trim level

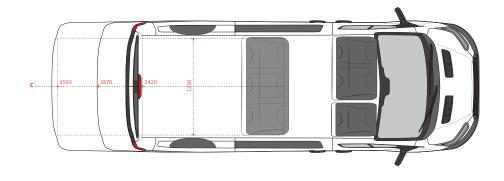
	STANDARD	COMFORT
SEPARATION WALL AND SEATING	L2 / L3 / L4	L2 / L3 / L4
ABS Partitionwall with integrated safety window	•	•
Overhead pocket with safetynet in partition wall, positioned above the safety window		•
Seat Belt Reminder System	0	0
3-Seater contoured bench, covered with cloth as front seats	•	•
4-Seater contoured bench, covered with cloth as front seats	0	0
3-Point inertia-reel safety belt on all seating positions	•	•
Adjustable head restraints on all seating positions, as front seats	•	•
Bench cover without storage pocket, additional load space under the bulkhead	•	_
Bench cover with storage pocket, additional load space under the bulkhead		•
FLOOR		
Entrance trim plastic 2nd seat row, black	•	•
Floor covering plastic 2nd row of seats	•	•
Carpeted carpet 2nd row of seats		•
SIDE-WALL FINISHING		
Off-side and sliding door or both sliding doors finished with lower MDF panel (including ashtray)	•	_
Off-side and sliding door or both sliding doors finished with lower ABS-plastic panel (including storage pocket, cup holder and bottle holder *)	_	•
Off-side and sliding door or both sliding doors finished with upper ABS-plastic panel	_	•
HEADLINING		
Tooled ABS-plastic headlining, covered in cloth as front headlining	•	•
Storage pockets in headlining, left and right	•	•
H2: Finishing part front cabin headlining H1	•	•
H3: Ceiling		•

- \* Cup holder not available for base vehicles with double sliding doors
- Standard
- Available with additional charge
- Not available



# **DIMENSIONS**





	L2H2	L3H2	L2H3	L3H3	L4H3
EXTERIOR	mm	mm	mm	mm	mm
Overall vehicle lenght	5531	5981	5531	5981	6704
Wheelbase	3300	3750	3300	3750	3750
CREW CAB					
Leg space to front cabin	360	360	360	360	360
Dimension headrest second seating row to front cabin*	920	920	920	920	920
Seating lenght	440	440	440	440	440
Seating height	438	438	438	438	438
Backrest inclination	22°	22°	22°	22°	22°
LOADING COMPARTMENT					
Length loading compartment**	1900	2350	1900	2350	3073
Length loading compartment***	1960	2410	1960	2410	3133
Floor width loading compartment under the bench	1230	1230	1230	1230	1230
Floor length loading compartment	2420	2870	2420	2870	3593
Height loading compartment	1786	1786	2025	2025	2025
Height loading compartment under the bench	305	305	305	305	305

<sup>\*</sup> Measured from center of driver seat in rear position

Crew Cab conversion weight: 105 KG.

Conversion is available for vehicles from 2800 kg GVW

<sup>\*\*</sup> Measured at 1300 mm height

<sup>\*\*\*</sup> Measured at 200 mm height





www.snoeks.com



+31 (0) 252 629 529



(Nieuw-Vennep, The Netherlands)